

28th May 2021

To,
Deptt. of Corporate Services- Listing
National Stock Exchange of India Limited
Exchange Plaza, Plot no. C/1, G Block,
Bandra-Kurla Complex, Bandra (E)
Mumbai – 400 051

Sub: Investor Presentation

Dear Sir/Madam,

Kindly find enclosed herewith Investor Presentation of the Company for the year ended 31st March 2021.

You are requested to upload the same on your web-site.

Thanking you,

Yours faithfully,

For Aurionpro Solutions Limited

Ninad Kelkar

Company Secretary

Phone +91 22 4040 7070 Fax +91 22 4040 7080 investor@aurionpro.com www.aurionpro.com CIN: L99999MH1997PLC111637



Safe Harbor



This presentation and the accompanying slides (the "Presentation"), which have been prepared by **Aurionpro Solutions Limited** (the "Company"), have been prepared solely for information purposes and do not constitute any offer, recommendation or invitation to purchase or subscribe for any securities, and shall not form the basis or be relied on in connection with any contract or binding commitment what so ever. No offering of securities of the Company will be made except by means of a statutory offering document containing detailed information about the Company.

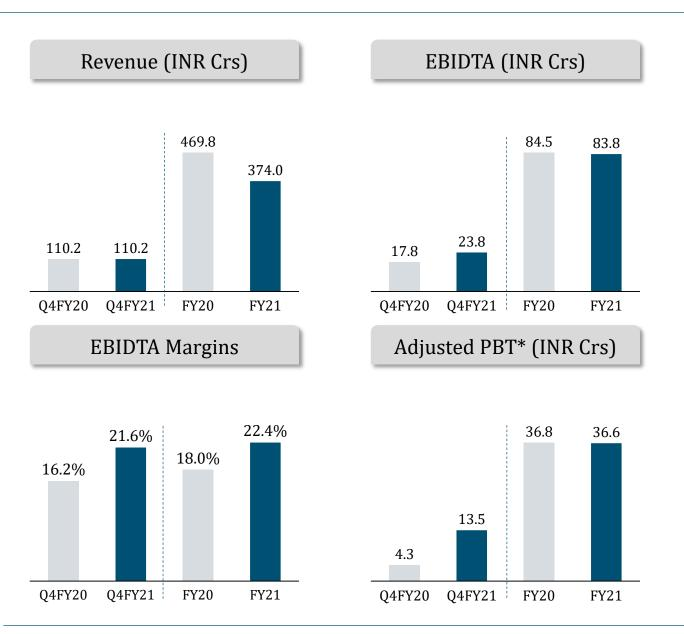
This Presentation has been prepared by the Company based on information and data which the Company considers reliable, but the Company makes no representation or warranty, express or implied, whatsoever, and no reliance shall be placed on, the truth, accuracy, completeness, fairness and reasonableness of the contents of this Presentation. This Presentation may not be all inclusive and may not contain all of the information that you may consider material. Any liability in respect of the contents of, or any omission from, this Presentation is expressly excluded.

Certain matters discussed in this Presentation may contain statements regarding the Company's market opportunity and business prospects that are individually and collectively forward-looking statements. Such forward-looking statements are not guarantees of future performance and are subject to known and unknown risks, uncertainties and assumptions that are difficult to predict. These risks and uncertainties include, but are not limited to, the performance of the Indian economy and of the economies of various international markets, the performance of the industry in India and world-wide, competition, the company's ability to successfully implement its strategy, the Company's future levels of growth and expansion, technological implementation, changes and advancements, changes in revenue, income or cash flows, the Company's market preferences and its exposure to market risks, as well as other risks. The Company's actual results, levels of activity, performance or achievements could differ materially and adversely from results expressed in or implied by this Presentation. The Company assumes no obligation to update any forward-looking information contained in this Presentation. Any forward-looking statements and projections made by third parties included in this Presentation are not adopted by the Company and the Company is not responsible for such third party statements and projections.

All Maps used in the presentation are not to scale. All data, information, and maps are provided "as is" without warranty or any representation of accuracy, timeliness or completeness

Financial Highlights





- The Revenue for the Q4 stood at INR 110.2 Cr., continuing growth trajectory, showing uptick by more than 9% on Q on Q basis.
- EBIDTA for Q4 stood at INR 23.75 Cr as compared to INR 22.64 Cr in Q3,posting about 5% growth quarterly basis.
- EBIDTA margin across all the quarters remained robust, the same was 21.06% during Q4 and 22.4 % for FY 21 against 18% for FY 20.
- PBT for Q4 (before exceptional items and impairment) stood at INR 13.53 Cr. against INR 10.53 Cr. last quarter, 43.6% growth Q on Q.

Our Focus & Way Forward



Our Focus Area





Focus on our core high margin businesses, to improve operational efficiencies and cost rationalization.



Slew of product launches planned during the year, notably launch of cloud offerings in Banking segment and some innovative products in mobility segment.

Way Forward



Focus on key partnerships & strategic alliances which may enable deeper penetration in existing geographies and expansion in newer regions.



Our products have reached maturity & investment cycles are over, thus reaping benefits from the next phase of growth



Foray into data center business which can emerge as a strong growth driver for the company in coming years.



Smart City, Smart Mobility and Data Centre businesses combined under single SBU 'Tech Innovation Group' which may boost synergies.



Deleveraging Balance sheet, efficient management of capital and free cash generation.



Improvement in all financial ratios with strong runway for growth, free cash generation to aid future growth.

Q4 & FY21 Profit & Loss Account



Particulars (INR In Crs)	Q4FY21	Q4FY20	Y-o-Y	FY21	FY20	Y-o-Y
Revenue from Operations	110.17	110.23	-0.05%	374.02	469.76	-20.38%
Less: Expenses						
Operating Overheads	38.84	42.85		107.91	179.92	
Changes in Inventories	-1.83	0.03		0.64	7.65	
Employee Expenses	39.64	37.20		149.78	149.21	
Other Expenses	9.76	12.35		31.92	48.49	
Total Expenses	86.41	92.43		290.25	385.27	
<i>EBITDA</i>	23.76	17.80	33.45%	83.76	84.49	-0.86%
EBIDTA %	21.57%	16.15%		22.40%	17.99%	
Depreciation & Amortization	8.14	12.912		34.34	39.688	
Impairment of Intangibles	105.05	0.00		105.05	0.00	
Other Income	1.00	4.10		2.97	9.79	
EBIT	-88.43	8.99	NA	-52.65	54.59	NA
Finance Cost	3.75	4.68		15.80	18.22	
Exceptional Items	46.18	0.00		46.18	0.41	
PBT	-138.36	4.32	NA	-114.63	36.78	NA
Tax	0.21	0.62		2.93	2.59	
PAT	-138.57	3.70	NA	-117.57	34.19	NA

- ✓ Showing strong QoQ uptick with sustainable margin growth.
- ✓ Sale of cyber security business will envisaged significant lower expenses going forward.
- ✓ Growing AMC revenue from existing customers & new wins across geographies & products, we are expecting to maintain EBIDTA growth for years to come.
- ✓ Significant debt reduction plans laid in the current financial year moving towards becoming a net debt free company.
- ✓ Growth in EBIDTA with lower finance cost, we are confident of free cash flow generation for current FY itself.

Consolidated Balance Sheet



ASSETS (INR in Crs)	FY21	FY20
ASSETS		
Non-current assets		
Property, plant and equipment	54.67	61.96
Capital work-in-progress	13.41	4.85
Right to use	9.07	22.99
Other intangible assets	13.48	166.08
Intangible Assets under Development	-	129.13
Goodwill	65.89	65.94
Financial assets		
- Investments	35.92	41.69
- Other financial assets	12.41	13.48
Non-Current Tax Assets	8.12	40.96
Deferred tax assets (net)	8.18	9.06
Other non-current assets	0.72	2.19
Sub-total - Non-Current Assets	221.86	558.33
Inventories	26.00	26.64
Financial assets		
- Trade receivables	103.05	133.38
- Cash and cash equivalents	22.17	20.01
- Bank balances	16.40	12.30
- Other financial assets	63.24	75.00
Other current assets	110.30	150.67
Assets held for sale	52.01	0.00
Sub-total - Current Assets	393.17	418.00
TOTAL - ASSETS	615.03	976.33

LIABILITIES (INR in Crs)	FY21	FY20
EQUITY AND LIABILITIES		
Equity Share capital	22.80	22.80
Non Controlling Interest	3.12	87.55
Other equity	313.67	520.60
Sub-total - Shareholders' funds	339.59	630.95
Non-current liabilities		
- Borrowings	49.57	55.53
- Lease Liability	4.03	16.98
- Provisions	4.41	5.19
- Other Non-Current Liabilities	9.95	10.14
Sub-total - Non-current liabilities	67.95	87.84
Current liabilities		
Financial liabilities		
- Borrowings	36.96	40.39
- Lease Liability	6.30	7.67
- Trade payables	54.13	77.83
- Other financial liabilities	59.64	75.13
Other current liabilities	40.70	49.50
Provisions	4.55	5.04
Current tax liabilities (net)	5.21	1.97
Sub-total - Current liabilities	207.50	257.54
TOTAL - EQUITY AND LIABILITIES	615.03	976.33

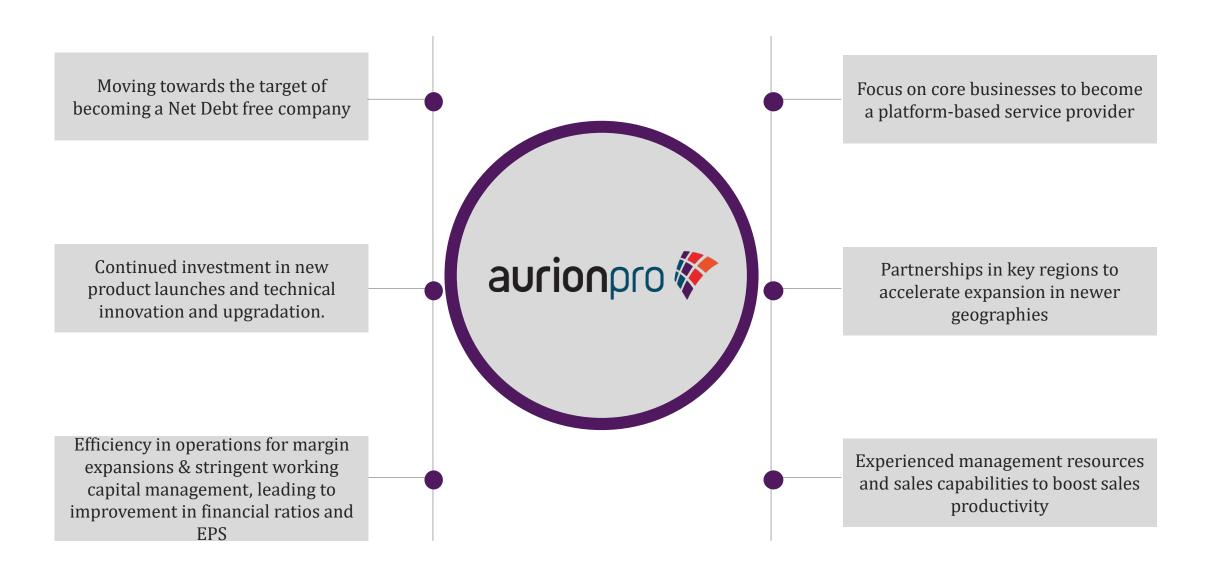
Abridged Cash Flow Statement



Cash Flow Statement (INR in Crs)	Mar-21	Mar-20
Cash Flow from Operating Activities		
Profit before Tax	-189.07	34.28
Adjustment for Non-Operating Items	216.25	39.38
Operating Profit before Working Capital Changes	27.18	73.66
Changes in Working Capital	29.06	-43.03
Cash Generated from Operations	56.24	30.63
Less: Direct Taxes paid	-7.08	-8.70
Net Cash from Operating Activities	49.16	21.93
Cash Flow from Investing Activities	-9.96	-51.91
Cash Flow from Financing Activities	-37.04	14.77
Net increase/ (decrease) in Cash & Cash equivalent	2.16	-15.22
Cash & Cash Equivalents at the beginning of the period	20.01	35.23
Cash & Cash equivalents at the end of the period	22.17	20.01

Key Takeaways





About Aurionpro Solutions Limited



Accelerating Digital Innovation

We enable possibilities beyond boundaries



24 Offices in

15 Countries



100+

Customers Globally



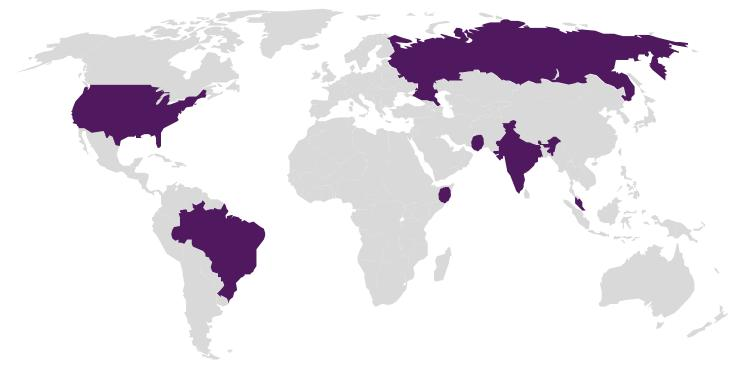
29

Fortune 500 Companies



1300+

Employee Strength



Expanding to Newer Geographies

Penetrating Deeper in Existing Geographies

Operating Leverage due to Growing Deal Sizes

Product Company with Cutting Edge Technology



Focus on Customers Needs

With Industry Specific Expertise & Solutions



Real Estate

Telecom

Retail

Branch Transformational Solutions for the Business... ...resulting in higher efficiency & elevating customer experience



OptiQQueue Management
System



Iserve Self Service Kiosk



Insight
Customer Feedback
System



Solution

Experia

Digital Signage

Success Stories: Enabling Possibilities Beyond Boundaries



World's largest single customer installation of **4,000+** units and still growing



20,000+ kiosk terminals installed for clients across the globe generating Annuity Revenues



100+ customers, with growing geographies & increasing deal size



Pioneers of Technological Innovation & Evolving



Enabling **Millions** of transactions every day



7 out of 10
Bank in India and
Middle-East
use our solution

Transaction Banking Technology



iCashpro+

Integrated Transaction Banking Suite

Benchmarked to handle 1 million transactions per hour

24*7Availability on back end

6000 - Concurrency

Strong Back-end Capabilities



Secured



Scalability



API Infrastructure



Core Competent



Simplicity



Flexibility

A digital corporate banking front-end integrated with robust back-end processors for all the key transaction banking modules

Corporate Internet Banking

- Dashboard
- Account Statements
- Cheque Services
- · Service Request
- Fixed Deposits
- Credit Cards

Payments

- · Electronic Payments
- · Paper Based Payments
- · Cash Pay-outs
- · General Payment Features

Collections

- · Paper Based Collection
- Cash Collection
- Electronic Collection
- Virtual Accounts
- PDC Management

iCashpro+



Transaction Banking solution that takes into account changing industry trends to deliver tailored solutions for regional/national banks catering to the unique needs of olobal MNCs as well as SMEs



Forex Services

- Customer Frontend
- · Cross Border Funds Transfer
- Quick Inward Remittance
- · Suite of Outward Remittance

Trade Finance

- · Letter of Credits
- Bank Guarantees
- Shipping Guarantees
- · Import Bills



Receivables Management

- Account Receivables
- · Accounts Payable
- Reconciliation

Financial Supply Chain EIPP

- Supplier Financing
- Dealer Financing



Notional Pooling

Sweeping

Inter Company Loans



Transaction Banking Technology



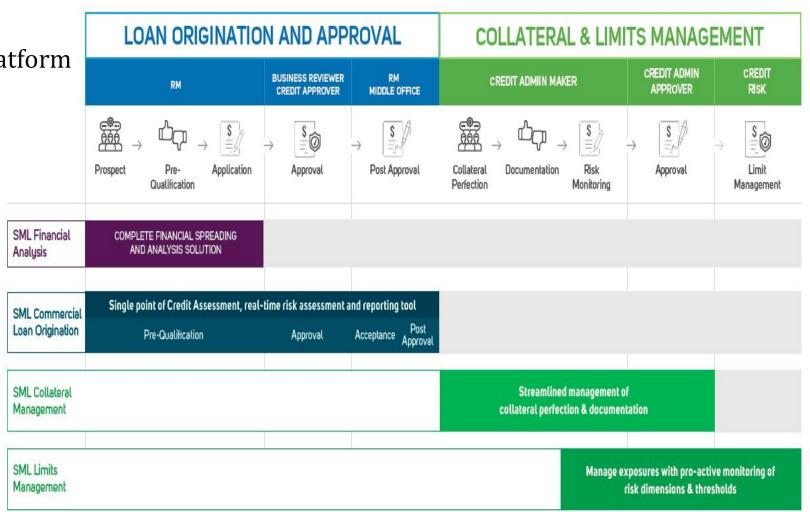
Smart Lender Suite

End-To-End Credit Risk Management Platform

Pioneer and thought leader for Corporate and SME Lending and Credit Risk Management platforms across ASEAN countries for past 15 years.

Commercial platform is used by leading banks in Asia and supports Assets exceeding 1 Trillion dollars

Collateral module is used by Standard Chartered (Globally for the Wholesale Bank), OCBC, Maybank, Vietinbank amongst others



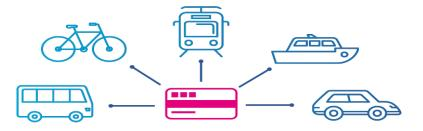
The complete commercial lending solution designed by bankers for bankers

Turkey Solutions for Digital World



Smart Mobility

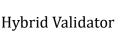
...with Automated Fare Collection System (AFC)



One Card One Nation









Contactless Token Validator

Gate Validator



ECHO ETIM - TS





Onboard Bus Validator



ETIM Pinpad

Ticket Vending Machine

Smart Cities

... Turkey Solutions for Digital World



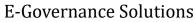


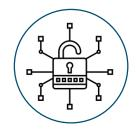
Smart Surveillance



Big Data Analytics







Cyber Crime Solutions

Leverage our core domain expertise and proficiency in technology to maximize the productivity of entities and thus support build a stronger economy and overall E-Governance



Thank You



For Further information please contact:

Mr. Ninad Kelkar

Email: investor@aurionpro.com