

18th May 2022

To,

Deptt. of Corporate Services- Listing National Stock Exchange of India Limited Exchange Plaza, Plot no. C/1, G Block, Bandra-Kurla Complex, Bandra (E) Mumbai – 400 051

Sub: Investor Presentation

Dear Sir/Madam,

Kindly find enclosed herewith Investor Presentation of the Company for the year ended 31st March 2022.

You are requested to upload the same on your web-site.

Thanking you,

Yours faithfully,

For Aurionpro Solutions Limited

Ni **Company Secretary**



Synergia IT Park, Plot No. R-270, T.T.C. Industrial Estate, Gautam Nagar, Near Rabale Police Station, Rabale, Navi Munibai - 400 701 MH - INDIA phone +91 22 4040 7070 fax +91 22 4040 7080 Info@aurionpro.com www.aurionpro.com CIN L999999MH1997PLC111637

aurionoro







We are Aurionpro

We're helping enterprises to embrace a new paradigm of Digital across Banking, Transportation, Logistics, and Government.

We're realizing this by converging advanced technology solutions under "One Platform" to guide Digital Innovation.



Safe Harbor

This presentation and the accompanying slides (the "Presentation"), which have been prepared by Aurionpro Solutions Limited (the "Company"), have been prepared solely for information purposes and do not constitute any offer, recommendation or invitation to purchase or subscribe for any securities, and shall not form the basis or be relied on in connection with any contract or binding commitment what so ever. No offering of securities of the Company will be made except by means of a statutory offering document containing detailed information about the Company.

This Presentation has been prepared by the Company based on information and data which the Company considers reliable, but the Company makes no representation or warranty, express or implied, whatsoever, and no reliance shall be placed on, the truth, accuracy, completeness, fairness and reasonableness of the contents of this Presentation. This Presentation may not be all inclusive and may not contain all of the information that you may consider material. Any liability in respect of the contents of, or any omission from, this Presentation is expressly excluded.

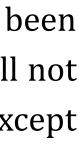
Certain matters discussed in this Presentation may contain statements regarding the Company's market opportunity and business prospects that are individually and collectively forward-looking statements. Such forward-looking statements are not guarantees of future performance and are subject to known and unknown risks, uncertainties and assumptions that are difficult to predict. These risks and uncertainties include, but are not limited to, the performance of the Indian economy and of the economies of various international markets, the performance of the industry in India and world-wide, competition, the company's ability to successfully implement its strategy, the Company's future levels of growth and expansion, technological implementation, changes and advancements, changes in revenue, income or cash flows, the Company's market preferences and its exposure to market risks, as well as other risks. The Company's actual results, levels of activity, performance or achievements could differ materially and adversely from results expressed in or implied by this Presentation. The Company assumes no obligation to update any forward-looking information contained in this Presentation. Any forward-looking statements and projections made by third parties included in this Presentation are not adopted by the Company and the Company is not responsible for such third party statements and projections.

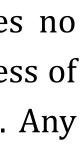
All Maps used in the presentation are not to scale. All data, information, and maps are provided "as is" without warranty or any representation of accuracy, timeliness or completeness

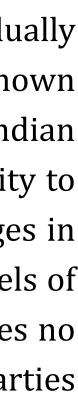
aurionpro







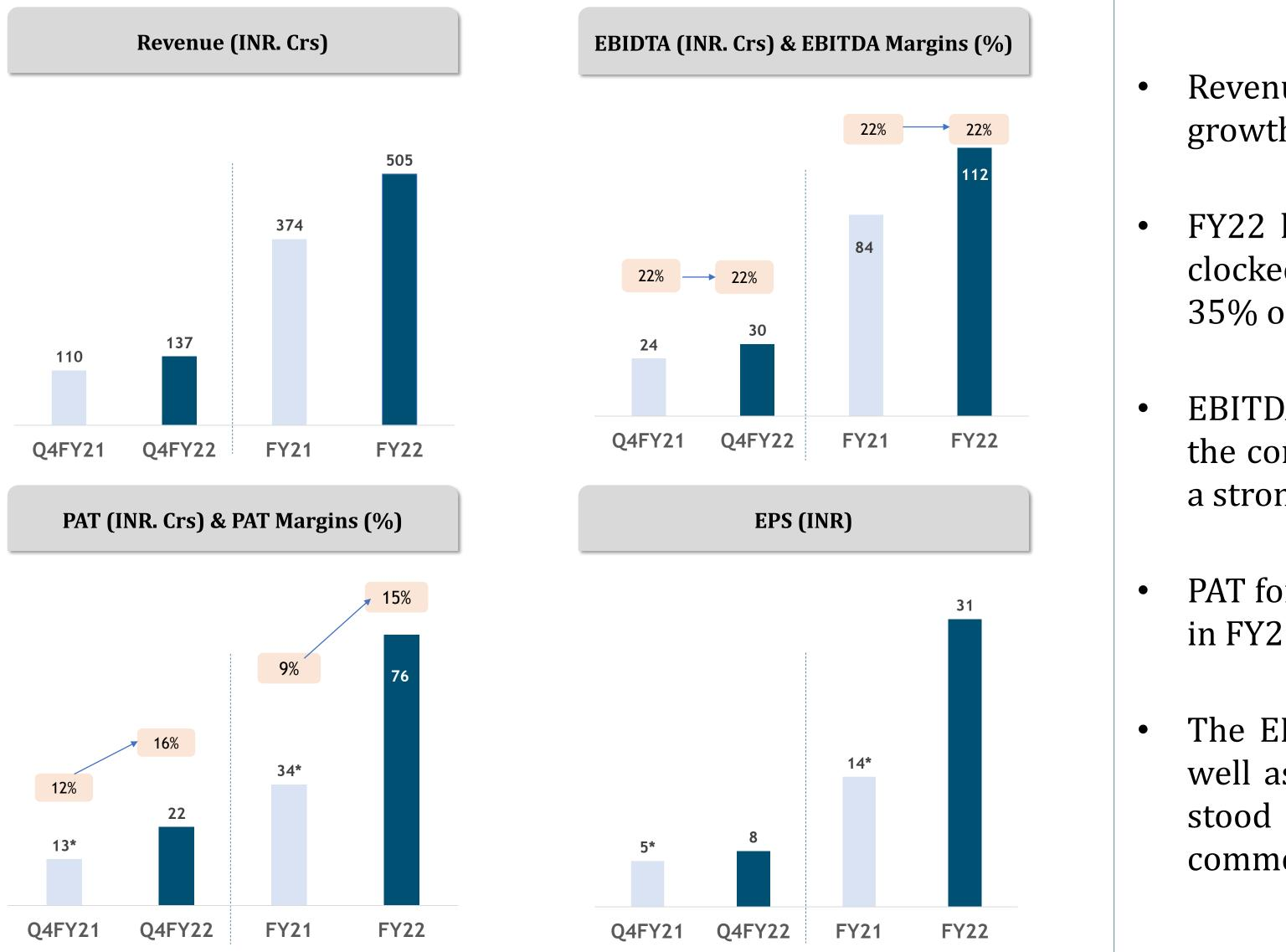








Financial Highlights



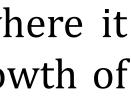
*Adjusted PAT; excludes exceptional items & accelerated amortization

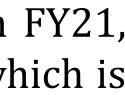
aurionpro 🌾

- Revenue for the quarter stood at INR 137 Cr, a staggering growth of 25% on a YoY basis.
- FY22 has been a robust year for the company, where it clocked in a revenue of INR 505 Cr which is a growth of 35% on a YoY basis.
- EBITDA for FY22 stood at INR 112 Cr, whereas in FY21, the company clocked in an EBITDA of INR 84 Cr, which is a strong growth of 33% on a YoY basis.
- PAT for FY22 stood at INR 76 Cr as compared to INR 34 Cr in FY21, which is a growth of more than 124%.
- The EPS has turned around positively on a quarterly as well as yearly basis compared to last year. EPS for FY22 stood at INR 31 as compared to INR 14, which is a commendable growth of more than 121%

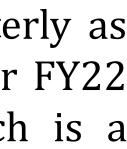












4

Chairman's Speech

Commenting on the results and performance, Mr. Paresh Zaveri, Chairman & Managing Director of Aurionpro Solutions Ltd said:

"We are happy to announce FY 22 results, with improved performance on all counts. As we began the year, we focused on positioning ourselves as IP led platforms' company... We simultaneously increased investments in sales and new product development. This has paid off and is reflected in strong set of numbers with consolidated revenue for FY 22 rising by 35% at INR 505 Cr., EBITDA rising by 33% at INR 112 Cr. and PAT rising by 124% at INR 76 Cr. The PAT margin improved to 15% compared to the 9% previous year.

We continued to focus on strengthening the balance sheet. As we complete our investment cycles in ATASPL and SC Soft during the year, we will start building cash reserves. With sustained growth coupled with the reduced debt, free cash flow and healthy balance sheet, all the key financial ratios have improved significantly. As promised earlier, we are happy to resume servicing the shareholders with a recommendation of dividend at INR 2.5 per share.

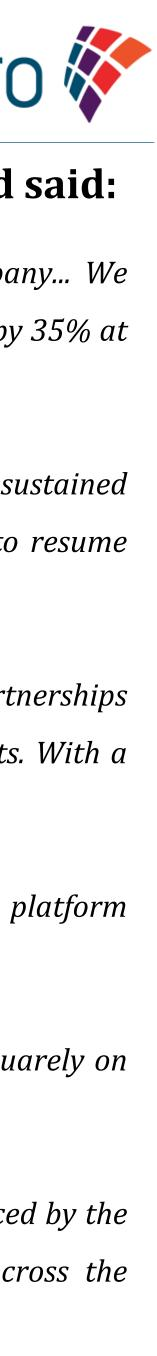
We are at the beginning of a long term growth trajectory, with all segments having tremendous growth potential. We will further focus on increasing our sales reach, through partnerships and expanding the sales teams across geographies. This will be bolstered by unifying our product offerings which will improve both size and scope of our customer engagements. With a combined order book and pipeline of over INR 2,000 Cr, we are confident to maintain the revenue growth rate as well as the margins for this financial year.

We will continue to launch new products this year for Banking & TIG vertical. The major focus this year will be on expanding our AuroPay platform and launch of a new B2B platform offering. We hope this will accelerate future growth at Aurionpro.

We are excited about strong growth opportunities as one of the few integrated global players in AFC space. Our recent wins including most notably of California has put us squarely on global map and we hope to consolidate our position further. The growth in the data center business will continue to be strong.

The disruptive phase of the pandemic have receded and the businesses are getting back to normal after a long phase of uncertainties. However, there are some new challenges faced by the businesses like shortage of talent, Russia Ukraine war, china lockdown resulting in supply chain disruptions, shortage of chip sets and strong inflationary pressures across the world. However, like the pandemic, we are confident to overcome these challenges and continue with the momentum.

aurionpro



Our Focus & Way Forward

Our Focus Area

Strengthening of Balancesheet & building cash reserves

Positioning ourselves as IP led Platform company with increased investment is sales and new product development.



Increasing sales reach through partnerships and expanding sales teams across geographies.



Unifying our product offerings which shall improve size and scope of our customer engagements

aurionpro

Way Forward









Q4 & FY22 Profit & Loss Account

Particulars (INR In Crs)	Q4FY22	Q4FY21	Y-o- <i>Y</i>	FY22	FY21	Y-o- <i>Y</i>
Revenue from Operations	137.46	110.17	24.78%	505.01	374.02	35.02%
Less: Expenses						
Operating Overheads	54.68	38.84	40.76%	182.60	107.91	69.21%
Changes in Inventories	(7.24)	(1.83)	NA	1.66	0.64	159.94%
Employee Expenses	48.44	39.64	22.22%	175.95	149.78	17.47%
Other Expenses	11.13	9.76	13.96%	33.22	31.92	4.07%
Total Expenses	107.01	86.41	23.84%	393.43	290.25	35.55%
EBITDA	30.46	23.76	29.08%	111.58	83.76	33.20%
EBIDTA %	22.15%	21.45%	70 Bps	22.09%	22.40%	(31) Bps
Depreciation & Amortization	3.43	113.19*	(96.97)%	13.98	139.39*	(89.97)%
Other Income	3.14	1.00	214.57%	5.31	2.97	78.66%
EBIT	30.17	(88.43)	NA	102.92	(52.65)	NA
Finance Cost	2.11	3.75	(43.77)%	8.26	15.80	(47.69)%
Exceptional Items	_	46.18	-	_	46.18	-
PBT	28.06	(138.36)	NA	94.66	(114.63)	NA
Tax	6.49	0.21	NA	19.08	2.93	NA
PAT	21.57	(138.57)	NA	75.57	(117.57)	NA

* Includes accelerated amortization of INR 105.05 Cr

aurionpro







Consolidated Balance Sheet

ASSETS (INR in Crs)	FY22	FY21
ASSETS		
Non-current assets		
Property, plant and equipment	57.48	54.67
Capital work-in-progress	10.08	13.41
Right of use assets	4.05	9.07
Other intangible assets	15.63	13.48
Intangible Assets under Development	1.08	-
Goodwill	67.31	65.89
Financial assets		
- Investments	40.41	35.92
- Other financial assets	9.22	12.41
Non-Current Tax Assets	8.91	8.12
Deferred tax assets (net)	6.96	8.18
Other non-current assets	0.56	0.72
Sub-total - Non-Current Assets	221.74	221.86
Inventories	23.72	26.00
Financial assets		
- Trade receivables	139.00	103.05
- Cash and cash equivalents	40.44	22.19
- Bank balances	17.26	16.38
- Other financial assets	73.16	63.24
Other current assets	129.87	110.30
Assets held for sale	-	52.01
Sub-total - Current Assets	423.48	393.16
TOTAL - ASSETS	645.22	615.02

aurionpro

LIABILITIES (INR in Crs)	FY22	FY2
EQUITY AND LIABILITIES		
Equity Share capital	22.80	22.8
Non Controlling Interest	6.68	3.1
Other equity	374.07	313.
Sub-total - Shareholders' funds	403.55	339.
Non-current liabilities		
- Borrowings	32.16	49.5
- Lease Liability	0.71	4.0
- Provisions	5.15	4.4
- Other Non-Current Liabilities	9.74	9.9
Sub-total - Non-current liabilities	47.78	67.9
Current liabilities		
Financial liabilities		
- Borrowings	20.58	64.1
- Lease Liability	3.34	6.3
- Trade payables	78.02	54.1
- Other financial liabilities	31.89	32.4
Other current liabilities	48.01	40.7
Provisions	5.33	4.5
Current tax liabilities (net)	6.68	5.2
Sub-total - Current liabilities	193.88	207.
TOTAL - EQUITY AND LIABILITIES	645.22	615.







Abridged Cash Flow Statement

Cash Flow Statement (INR in Crs)

Cash Flow from Operating Activities

Profit before Tax

Adjustment for Non-Operating Items

Operating Profit before Working Capital Changes

Changes in Working Capital

Cash Generated from Operations

Less: Direct Taxes paid

Net Cash from Operating Activities

Cash Flow from Investing Activities

Cash Flow from Financing Activities


Net increase/ (decrease) in Cash & Cash equivalent

Cash & Cash Equivalents at the beginning of the period

Cash & Cash equivalents at the end of the period

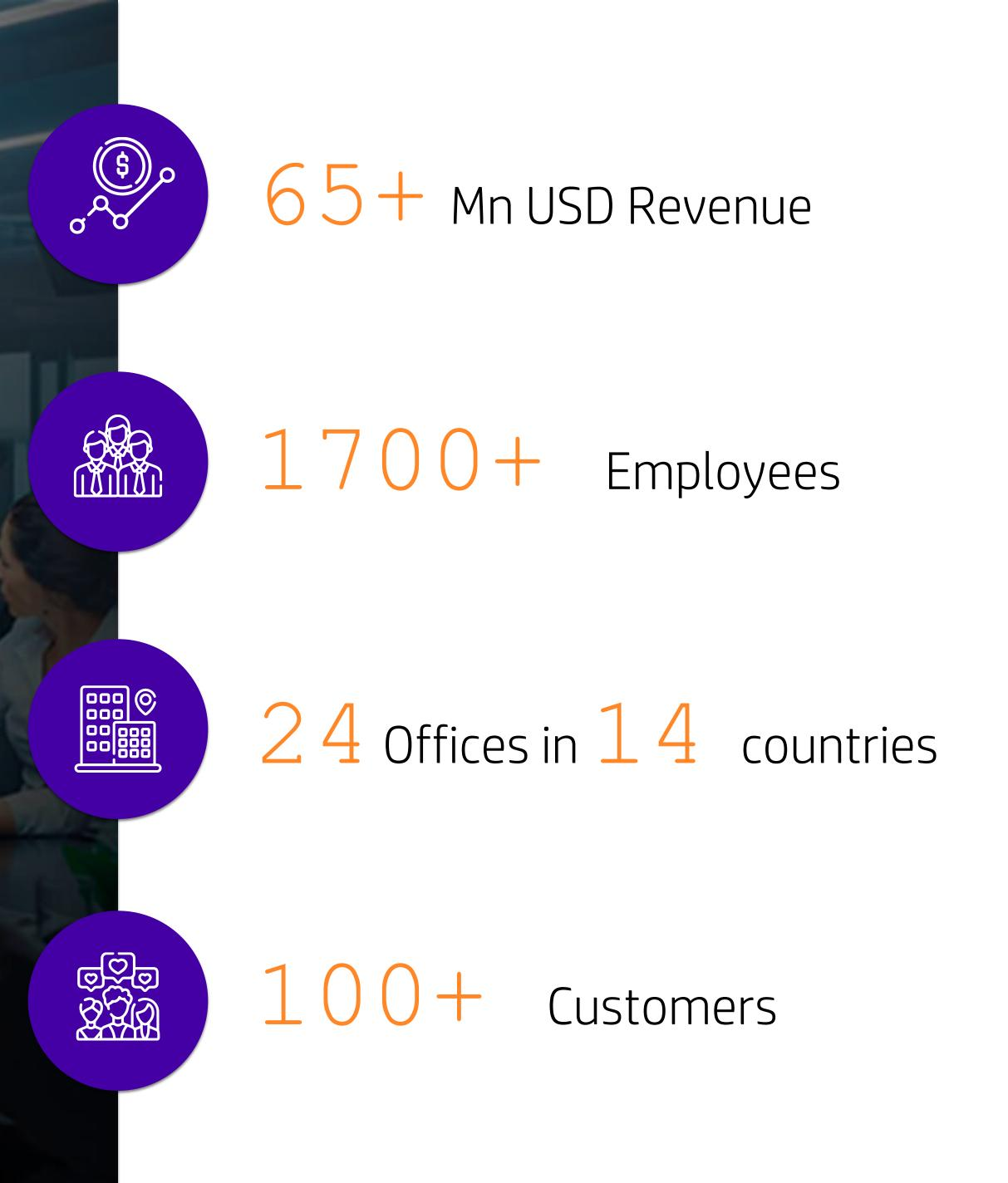
aurionpro 🖗

Mar-22	Mar-21
94.65	(189.07)
14.52	216.25
109.17	27.18
(26.99)	29.06
82.18	56.24
(20.14)	(7.08)
62.04	49.16
30.82	(9.93)
74.61	(37.04)
18.25	2.18
22.19	20.00
40.44	22.19





Mapping Our Whereabouts At A Glance



D WOrl G • – New Ŋ Ο Ο

Advanced

Advanced process and customer experience touchpoint evolution on emerging tech.

Accelerated

Accelerated innovation of digital solutions to empower connected systems.




Platform-led

Platform-led digital acceleration with one single umbrella of multi in-house solutions.

Transformation

Transformed converging advanced tech, niche services, and one platform on deep domain expertise.





Ensuring Enterprises ADAPT & Succeed



Advanced

BFSI Transformation

Digitally transforming retail banking and wholesale banking with focus on credit risk management, transaction banking, treasury functions and payments.



Platform-Led

One Digital Ecosystem

Diverse in-house solutions converged under one single umbrella for end-to-end business transformation.



Accelerated

Technology Innovation

Empowering smart cities and smart mobility solutions besides supporting businesses with managed IT services.



Transformation

Across The Business Landscape

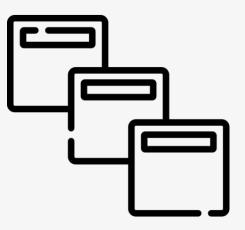
The outcome - better CX and wholesale banking operations, accelerated smart city initiatives, seamless transit, and more.

One Platform-Ecosystem In The Aurionpro World



iCashpro+ – Transaction **Banking Solution**

Smart Lender Suite for Corporate Lending



Optiq – Queue Management System






Auropay – Digital Payments Systems



iServe – Self Service Kiosk



Insight – Customer Feedback System



Collectively Scripting Transformation



Success

By Sectors

Collectively Scripting Transformation Success

By Stats

45%

Reduction in Service Time across Banks



In assets supported by Smart Lender End-to-end credit risk management platform

Million

Transactions per hour with iCashpro+ Transaction banking platform

Everyday Commuters in Noida & Nagpur leveraging Open Loop Card Technology



Smart Terminal installations for a wide range of sectors

190 +

Automatic Flap Gates for Noida Metro Station

Lakh

Onboard train validators for Sacramento Light Rail Transit









GENFARE *>>*

FSUZOHAPP

Standing Firm On A Robust Partner Network



















Rewarded With A Wall Of Transformed Global Clientele





Visionary Leadership

Executive Leadership

Guided Ahead By



Mr. Paresh Zaveri Chairman & Managing Director



Mr. Amit Sheth Co-Chairman & Director



Mr. Sanjay Bali President & Global Head – Tech Innovation Group



Mr. Shekhar Mullatti President & Global Head - Banking



A Global Driver Of Digital's New Paradigm

Embrace Digital's New World Order ADAPT With Us

(G) +91-22-4040 7070 info@aurionpro.com



