

#### 25th October, 2021

To, Deptt. of Corporate Services- Listing National Stock Exchange of India Limited Exchange Plaza, Plot no. C/1, G Block, Bandra-Kurla Complex, Bandra (E) Mumbai – 400 051

#### **Sub: Investor Presentation**

Dear Sir/Madam,

Kindly find enclosed herewith Investor Presentation of the Company for the second quarter/six months ended  $30^{th}$  September, 2021.

You are requested to upload the same on your web-site.

p.urionp

Thanking you,

Yours faithfully,

For Aurionpro Solutions Limited

Ninad Kelkar Company Secretary

phone

+91 22 4040 7070 +91 22 4040 7080



### Safe Harbor



This presentation and the accompanying slides (the "Presentation"), which have been prepared by **Aurionpro Solutions Limited** (the "Company"), have been prepared solely for information purposes and do not constitute any offer, recommendation or invitation to purchase or subscribe for any securities, and shall not form the basis or be relied on in connection with any contract or binding commitment what so ever. No offering of securities of the Company will be made except by means of a statutory offering document containing detailed information about the Company.

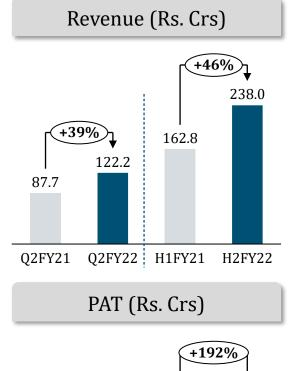
This Presentation has been prepared by the Company based on information and data which the Company considers reliable, but the Company makes no representation or warranty, express or implied, whatsoever, and no reliance shall be placed on, the truth, accuracy, completeness, fairness and reasonableness of the contents of this Presentation. This Presentation may not be all inclusive and may not contain all of the information that you may consider material. Any liability in respect of the contents of, or any omission from, this Presentation is expressly excluded.

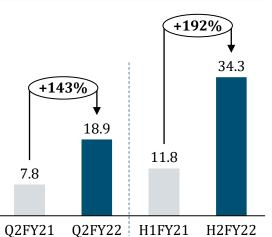
Certain matters discussed in this Presentation may contain statements regarding the Company's market opportunity and business prospects that are individually and collectively forward-looking statements. Such forward-looking statements are not guarantees of future performance and are subject to known and unknown risks, uncertainties and assumptions that are difficult to predict. These risks and uncertainties include, but are not limited to, the performance of the Indian economy and of the economies of various international markets, the performance of the industry in India and world-wide, competition, the company's ability to successfully implement its strategy, the Company's future levels of growth and expansion, technological implementation, changes and advancements, changes in revenue, income or cash flows, the Company's market preferences and its exposure to market risks, as well as other risks. The Company's actual results, levels of activity, performance or achievements could differ materially and adversely from results expressed in or implied by this Presentation. The Company assumes no obligation to update any forward-looking information contained in this Presentation. Any forward-looking statements and projections made by third parties included in this Presentation are not adopted by the Company and the Company is not responsible for such third party statements and projections.

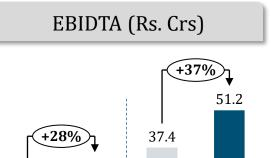
All Maps used in the presentation are not to scale. All data, information, and maps are provided "as is" without warranty or any representation of accuracy, timeliness or completeness

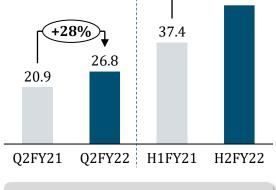
### Financial Highlights



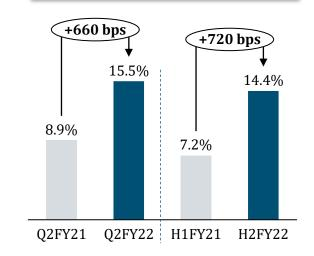












- Revenue for the Q2FY22 stood at Rs. 122.2 Crs., as compared to Rs. 87.7 Crs in Q2FY21 a growth of 39% Y-o-Y. Revenue growth on Y-o-Y basis stood at 46% for H1FY22
- EBIDTA for Q2FY22 stood at Rs. 26.8 Crs as compared to Rs. 20.9 Crs in Q2FY21, **posting a growth of 28%.** EBIDTA growth for H1FY22 on Y-o-Y basis stood at **37%** at Rs. 51.2 Crs
- PAT for Q2FY22 stood at Rs. 18.9 Crs. against Rs. 7.8
   Crs in Q2FY21, a significant growth of 143%. PAT
   for H1FY22 was up by 192% at Rs. 34.3 crs on Y-o-Y
   basis
- PAT margins for Q2FY22 stood at 15.5% as compared to 8.9% in Q2FY21, a growth of 660 bps. PAT margins for H1FY22 stood at 14.4% implying margin expansion of 720 bps on Y-o-Y basis

### Q2 FY22 Consolidated Profit & Loss Account



Particulars (Rs. In Crs)	Q2FY22	Q2FY21	Y-o-Y	Q1FY22	Q-o-Q	H1FY22	H1FY21	Y-o-Y
Revenue from Operations	122.23	87.68	39.4%	115.81	5.5%	238.03	162.84	46.2%
Less: Expenses								
Software, Hardware and Other Material Cost	43.93	23.40		43.00		86.92	37.24	
Changes in Inventories	1.80	-0.78		-1.32		0.48	1.35	
Employee Expenses	42.54	36.46		42.02		84.56	71.61	
Other Expenses	7.17	7.71		7.66		14.83	15.28	
Total Expenses	95.44	66.79		91.35		186.79	125.47	
EBITDA	26.79	20.89	28.2%	24.45	9.6%	51.24	37.37	37.1%
EBIDTA %	21.9%	23.8%	(190 bps)	21.1%	(80 bps)	21.5%	23.0%	(150 bps)
Depreciation & Amortization	3.42	7.46		3.83		7.25	17.37	
Other Income	0.59	-0.20		0.95		1.54	1.31	
EBIT	23.96	13.24		21.57		45.53	21.32	
Finance Cost	2.38	3.83		2.15		4.53	8.10	
PBT	21.57	9.41	129.3%	19.42	11.1%	40.99	13.22	210.1%
Tax	2.69	1.64		4.00		6.68	1.47	
PAT	18.89	7.77	143.2%	15.42	22.5%	34.31	11.75	191.9%
PAT Margins	15.5%	8.9%	660 bps	13.3%	220 bps	14.4%	7.2%	720 bps

- ✓ There is increased traction across all business segments. As a result, performance has improved sequentially as well as YoY.
- ✓ We continue to maintain healthy EBIDTA margin at 21.9% and PAT at 15.5%.
- ✓ With Robust order book in hand of more than Rs. 500 crs, we are optimistic of sustainable revenue growth and profitability in the coming years
- ✓ We are very close to our target of effective debt free company and as can be seen, along with strong growth we continue to strengthen our balance sheet.
- ✓ we are confident of seeing long sustained growth phase along with strong profitability going forward.

### Consolidated Balance Sheet



ASSETS (Rs. in Crs)	Sep-21	Mar-21	
ASSETS			
Non-current assets			
Property, plant and equipment	52.21	54.67	
Capital work-in-progress	21.84	13.41	
Right to use	6.08	9.07	
Other intangible assets	12.60	13.48	
Goodwill	65.82	65.89	
Financial assets			
- Investments	35.93	35.92	
- Other financial assets	13.66	13.04	
Non-Current Tax Assets	7.59	8.12	
Deferred tax assets (net)	5.95	8.18	
Other non-current assets	0.09	0.08	
Sub-total - Non-Current Assets	221.77	221.86	
Inventories	25.53	26.00	
Financial assets			
- Trade receivables	117.93	103.05	
- Cash and cash equivalents	16.53	22.17	
- Bank balances	13.80	16.40	
- Other financial assets	87.79	62.40	
Other current assets	114.63	111.14	
Assets held for sale	-	52.01	
Sub-total - Current Assets	376.21	393.17	
TOTAL - ASSETS	597.98	615.03	

LIABILITIES (Rs. in Crs)	Sep-21	Mar-21
EQUITY AND LIABILITIES		
Equity Share capital	22.80	22.80
Non Controlling Interest	4.03	3.12
Other equity	338.55	313.67
Sub-total - Shareholders' funds	365.38	339.59
Non-current liabilities		
- Borrowings	36.75	49.57
- Lease Liability	1.28	4.03
- Provisions	5.33	4.41
- Other Non-Current Liabilities	9.86	9.94
Sub-total - Non-current liabilities	53.23	67.94
Current liabilities		
Financial liabilities		
- Borrowings	24.92	64.18
- Lease Liability	5.35	6.30
- Trade payables	54.59	54.13
- Other financial liabilities	39.01	32.42
Other current liabilities	46.16	40.70
Provisions	5.30	4.55
Current tax liabilities (net)	4.05	5.21
Sub-total - Current liabilities	179.37	207.50
TOTAL - EQUITY AND LIABILITIES	597.98	615.03

# Abridged Consolidated Cash Flow Statement



Cash Flow Statement (Rs. in Crs)	Sept-22	Sept-21
Cash Flow from Operating Activities		
Profit before Tax	40.99	11.58
Adjustment for Non-Operating Items	4.12	17.29
Operating Profit before Working Capital Changes	45.11	28.87
Changes in Working Capital	-26.97	-12.15
Cash Generated from Operations	18.14	16.73
Less: Direct Taxes paid	-2.76	-1.86
Net Cash from Operating Activities	15.37	14.87
Cash Flow from Investing Activities	37.05	-13.63
Cash Flow from Financing Activities	-58.06	6.14
Net increase/ (decrease) in Cash & Cash equivalent	-5.64	7.38
Cash & Cash Equivalents at the beginning of the period	22.17	20.01
Cash & Cash equivalents at the end of the period	16.53	27.39

### Management Commentary & Outlook



### Commenting on the results and performance, Mr. Paresh Zaveri, Chairman & Managing Director of Aurionpro Solutions Ltd said:

We are happy to report a sustained growth in the performance of the company on all parameters sequentially as well as on Y-o-Y basis. The consolidated revenue for Q2 FY22 stood at Rs. 122.23 crs, growth of about 40% compared to the same period last year and net profit at Rs. 18.89 Cr growth of 143% compared to last year. We continue to maintain healthy EBIDTA margin at 21.9% and PAT at 15.5%.

We are very close to our target of effective debt free company and as can be seen, along with strong growth we continue to strengthen our balance sheet, in second half of the year we expect this process to sustain at better pace. The economic outlook, globally as well as in domestic market remains robust and the same is reflected in the strong order pipeline across all segments. Our strong order book combined with healthy pipeline across all business vertices sets up for sustained growth and profitability while we continue to work on our next generation platform developments.

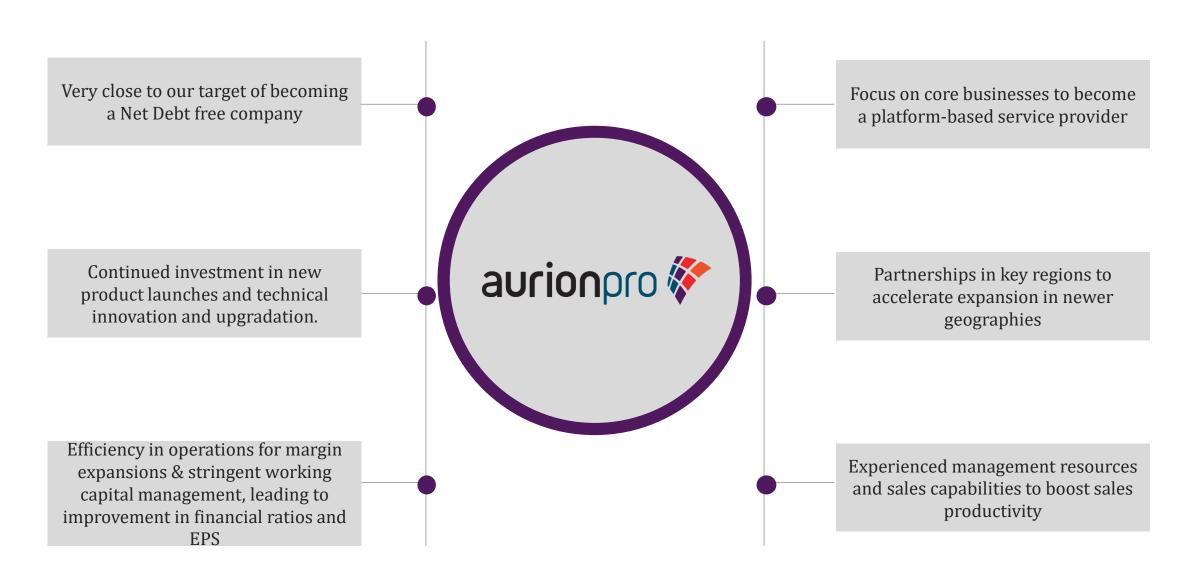
On the business front, Banking & Fintech continues to post healthy performance and strong profitability. During the quarter, we signed multiple deals with some large banks from East Asian markets for enhancement and upgrades. We are also seeing good momentum in domestic markets. The outlook for this segment remains robust & healthy.

In Technology Innovation Group (TIG), the performance has improved sequentially as well as on Y-o-Y basis. We are seeing good momentum in smart transit segment where we announced some new order wins with expansion of our footprints in newer geographies. The acquisition of SC Soft has provided us the strategic edge in the AFC segment, hence, we are increasing our stake in SC Soft to 80%. We are also encouraged with the traction seen in the smart city space in which there are healthy additions to the pipeline and are hopeful to bag some major orders as well. The market for the data center business is also expanding well, in the last few quarters, we were focused on building capabilities and hiring skilled resources and that strategy is bearing fruits now. We are delighted with the projects won from two prestigious customers which shall position us as a strong player in this segment.

The improving economic conditions, increased momentum across all business segments and with the improved financial indicators, we are confident of seeing long sustained growth phase along with strong profitability going forward.

# Key Takeaways





# About Aurionpro Solutions Limited



# **Accelerating Digital Innovation**

We enable possibilities beyond boundaries



**24** Offices in

**15** Countries



100+

**Customers Globally** 



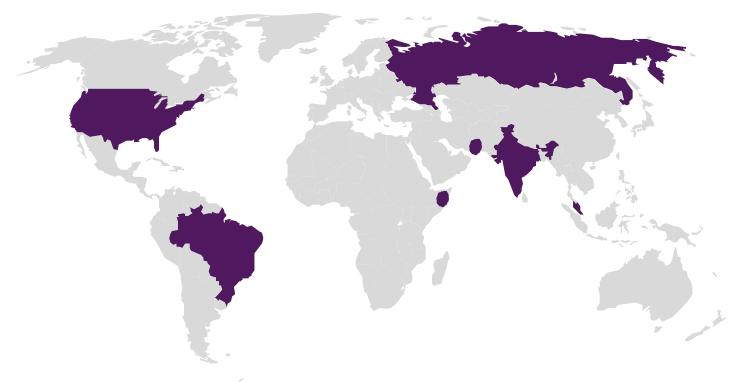
29

Fortune 500 Companies



1300+

**Employee Strength** 



Expanding to Newer Geographies

Penetrating Deeper in Existing Geographies

Operating Leverage due to Growing Deal Sizes

# Product Company with Cutting Edge Technology



### Focus on Customers Needs

With Industry Specific Expertise & Solutions



Real Estate

Telecom

Retail

# Branch Transformational Solutions for the Business... ...resulting in higher efficiency & elevating customer experience



**OptiQ**Queue Management
System



Iserve Self Service Kiosk



Insight
Customer Feedback
System



Digital Signage Solution

### Success Stories: Enabling Possibilities Beyond Boundaries



World's largest single customer installation of **4,000+** units and still growing



20,000+ kiosk terminals installed for clients across the globe generating Annuity Revenues



100+ customers, with growing geographies & increasing deal size



**Pioneers** of Technological Innovation & Evolving



Enabling **Millions** of transactions every day



7 out of 10
Bank in India and
Middle-East
use our solution

### Transaction Banking Technology



### iCashpro+

**Integrated Transaction Banking Suite** 

Benchmarked to handle 1 million transactions per hour

24\*7Availability on back end

6000 - Concurrency

### Strong Back-end Capabilities



Secured



**Scalability** 



API Infrastructure



Core Competent



**Simplicity** 



**Flexibility** 

A digital corporate banking front-end integrated with robust back-end processors for all the key transaction banking modules

### Corporate Internet Banking

- Dashboard
- Account Statements
- · Cheque Services
- · Service Request
- Fixed Deposits
- Credit Cards

#### Payments 1 4 1

- · Electronic Payments
- · Paper Based Payments
- · Cash Pay-outs
- · General Payment Features

#### Collections

- Paper Based Collection
- Cash Collection
- Electronic Collection
- · Virtual Accounts
- PDC Management

### iCashpro+



Transaction Banking solution that takes into account changing industry trends to deliver tailored solutions for regional/national banks catering to the unique needs of global MNCs as well as SMEs



#### Forex Services

- Customer Frontend
- · Cross Border Funds Transfer
- Quick Inward Remittance
- · Suite of Outward Remittance

#### Trade Finance

- · Letter of Credits
- · Bank Guarantees
- Shipping Guarantees
- · Import Bills



Receivables

Management

Account Receivables

· Accounts Payable Reconciliation

### Liquidity

- Sweeping
- Notional Pooling
- Inter Company Loans



- EIPP
- Supplier Financing
- Dealer Financing
- Factoring





### Transaction Banking Technology



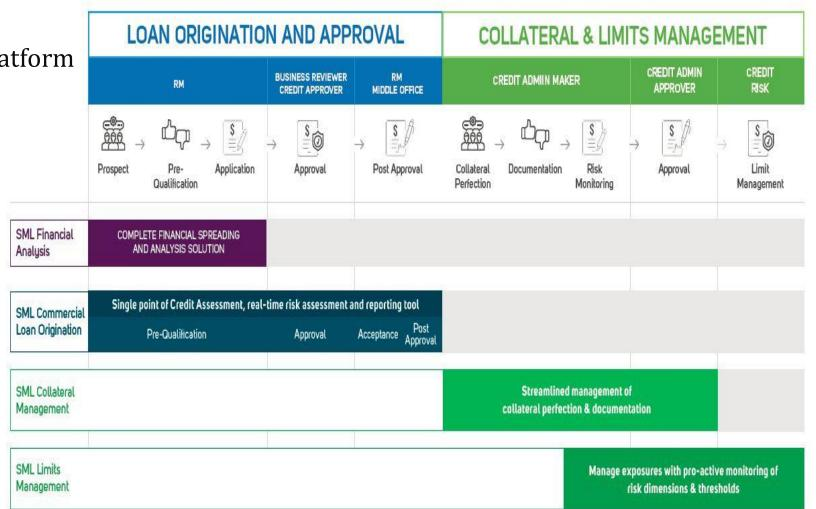
### **Smart Lender Suite**

End-To-End Credit Risk Management Platform

Pioneer and thought leader for Corporate and SME Lending and Credit Risk Management platforms across ASEAN countries for past 15 years.

Commercial platform is used by leading banks in Asia and supports Assets exceeding 1 Trillion dollars

Collateral module is used by Standard Chartered (Globally for the Wholesale Bank), OCBC, Maybank, Vietinbank amongst others



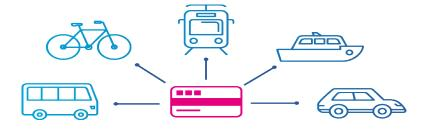
The complete commercial lending solution designed by bankers for bankers

### Turkey Solutions for Digital World



### **Smart Mobility**

...with Automated Fare Collection System (AFC)



### One Card One Nation



Automated **Fare Gates** 



**Hybrid Validator** 



Contactless Token Validator



ECHO ETIM - TS



**ETIM Pinpad** 



**Gate Validator** 



**Onboard Bus** Validator



**Ticket Vending** Machine

# **Smart Cities**

... Turkey Solutions for Digital World



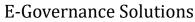




**Smart Surveillance** 

Big Data Analytics








**Cyber Crime Solutions** 

Leverage our core domain expertise and proficiency in technology to maximize the productivity of entities and thus support build a stronger economy and overall E-Governance



Thank You



For Further information please contact:

Mr. Ninad Kelkar

Email: <a href="mailto:investor@aurionpro.com">investor@aurionpro.com</a>